Mountaineers Alpine Scrambles Intense ALS Class



REPORT OUT AFTER FOUR YEARS OF ACTIVITY TAB WILKINS SEPT 13, 2014

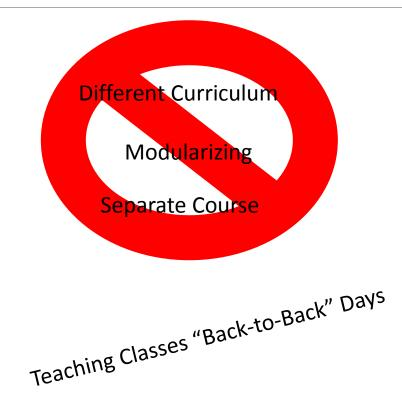
Drivers for Idea

People will pay more for a program with smaller number of weekends committed

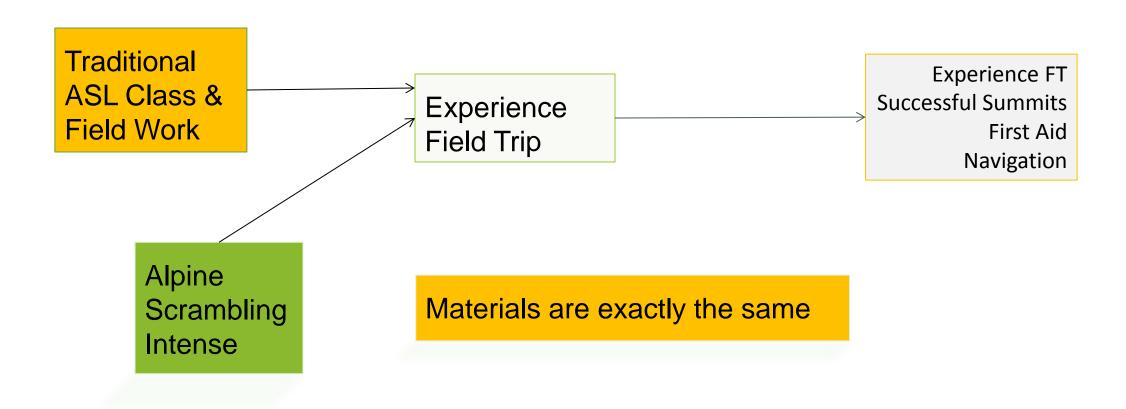
Creating an option for people coming later in the year

Add more people to the Alpine Scrambling Community – Mountaineers Community

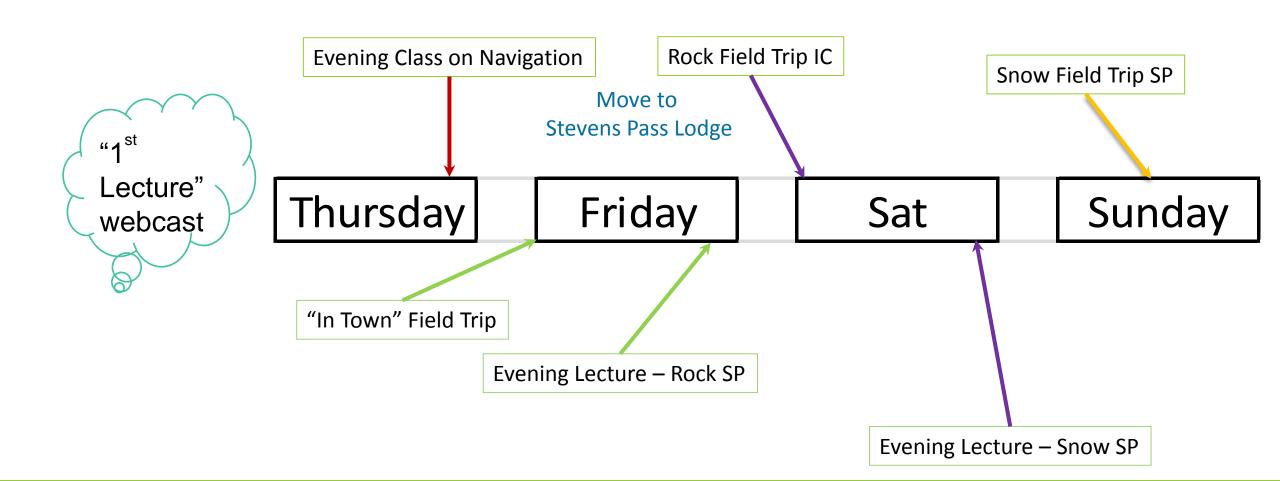
Alpine Scrambling Intense (ASI)



How It Works

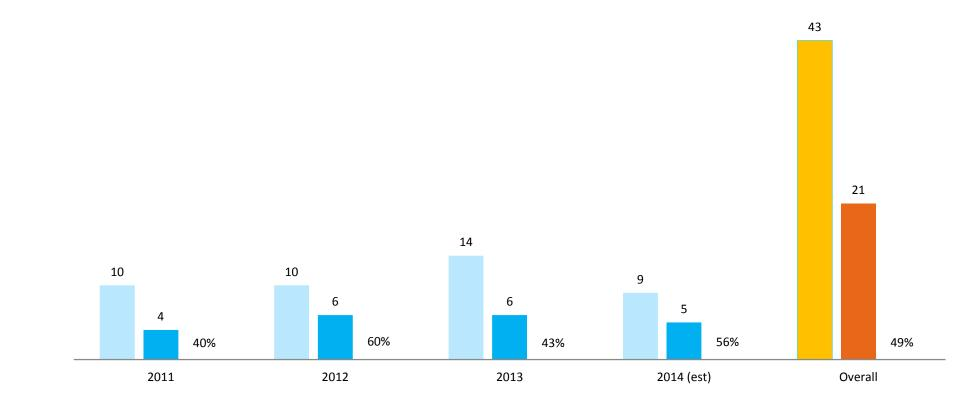


How It Works

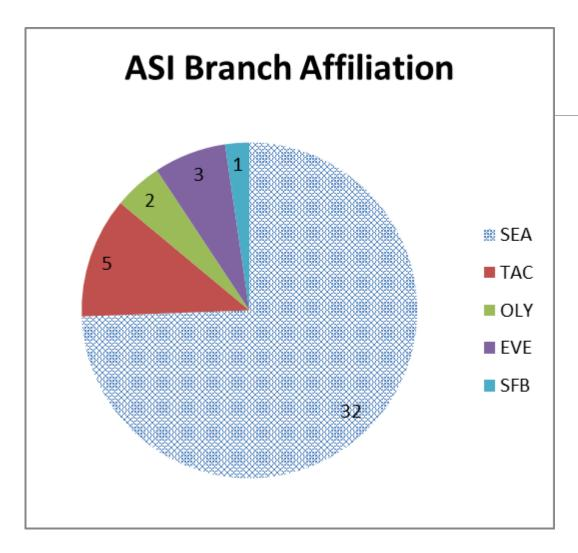


ASI Attendees & Graduates

Attendees Graduates Graduation Rate



Approximately 10% size of regular instructional class





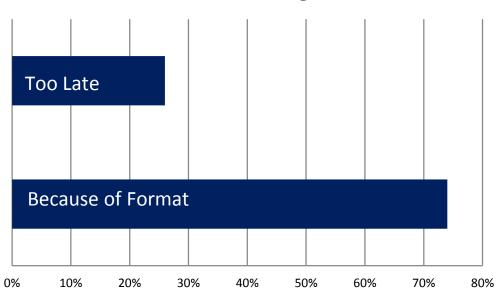
Would People Pay More...

YES!

ALS Fee + \$75 for ASI

Waiting List each year





Reason for Taking Class

Original Concerns

Conditioning of attendees

Ability to learn in short time-frame

Would this lead to accidents/safety risks

No evidence to date



Engagement with Mountaineers Community

5 moved on to other classes (15%)

9 have volunteered to teach

- 4 have volunteered with Regular ALS classes
- 7 have returned to volunteer with ASI/ALS
- Several have helped with both!
- 20% of three classes volunteered club runs about 9%

71% still active in club of 3 classes

- Overall Mountaineer stats are 56% to 59% "retention"
- 69% of those who joined the year of taking the class still members



Finances...Positive

2011 \$1,900 Net Revenue to ASL

2012 \$2,719 Net Revenue to ASL (fee increase)

2013 \$3,819 Net Revenue to ASL (attendees up)

2014 \$2,062 Net Revenue to ASL (lower reg)

Lessons Learned

Planning

Risk Management

Volunteer Engagement

Leadership Cycle

Wrapping Up

Thank you

- For Support
- For Opportunity to Experiment
- For Effective "Give and Take"

Questions?

